

# TECH SHEET BATHTUBS IN-OUT AVAS1042Z



Bathtubs In-Out AVAS1042Z

Benedini Associati, 2009

Freestanding bathtub, wide edge





#### Finishes



White Exmar AVAS1042Z

Round bathtub in white Exmar with overflow hole. Tapware can be positioned on the tub edge, wall mounted or floor standing. It is mandatory to use waste trap .MET0477. (.MET0434 for tubs on display).

For an easier installation of the bathtubs we recommend to use the template for the positioning of the waste trap AKITPZVAS.

Materials used: Exmar.

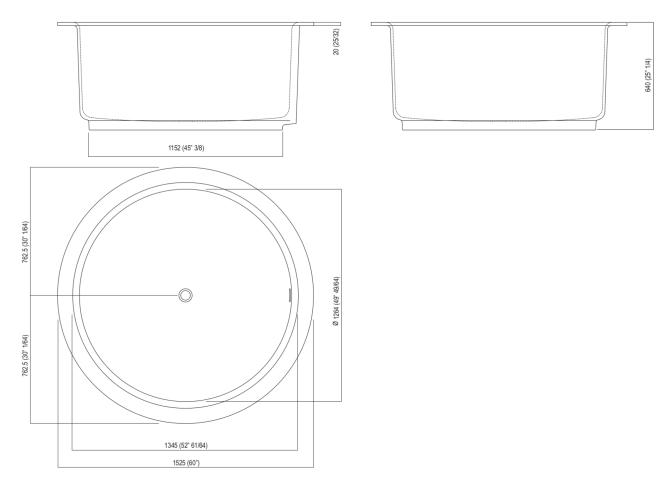
Height:	64.0 cm	25" 1/4 inches	
Diameter:	152.5 cm	60" inches	
Capacity:	520.0	137 gal	
Weight:	154.0 kg	339 lbs	
Packaging measurements:	166 x 166 x 72 cm	65"3/8 x 65"3/8 x 28"3/8 inches	
Weight with packaging:	253.0 kg	558 lbs	



# TECH SHEET BATHTUBS IN-OUT AVAS1042Z



#### Main dimensions

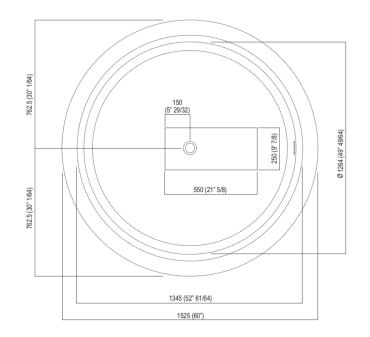




# TECH SHEET BATHTUBS IN-OUT AVAS1042Z



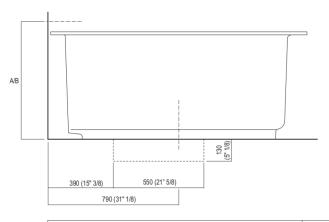
Dimensions for recess







### Dimensions for wall mounted taps



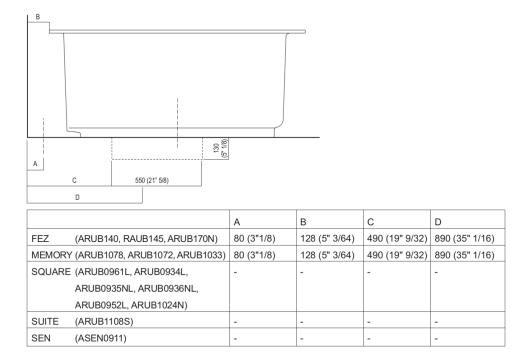
		A*	B**
FEZ	(ARUB050000L, ARUB051000L, ARUB150000C,	-	-
ARUB151000C, ARUB1089S, ARUB190000C,			
	ARUB191000C, ARUB1091S)		
MEMORY (ARUB1076S, ARUB1077S, ARUB1040S)		750 (27"1/2)	-
SUITE	(ARUB1107S)	750 (27"1/2)	-
SQUARE	(ARUB0932N, ARUB0933N)	-	-
SEN	(ASEN0912V)	-	-
L		1	

inserasse gruppo / axial distance for tap
filo inferiore gruppo / Tap's lower edge





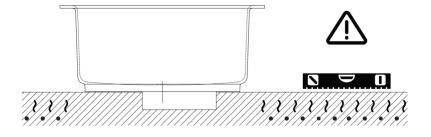
#### Dimensions for freestanding spouts







Note



La vasca deve essere installata su un pavimento perfettamente piano. The bathtub must be positioned on a flat floor surface.

E' necessario predisporre a pavimento un pozzetto. It is necessary to prepare a recess in the floor.

Evitare di realizzare impianti di riscaldamento nell'area sottostante la vasca. Avoid the installation of floor heating plants in the area under the bathtub.